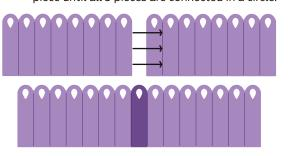


LAYERING GUII

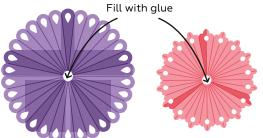
Step 1: Cut 5 pieces and organ fold them.



Step 2: Layer over and line up end sections of each piece until all 5 pieces are connected in a circle.



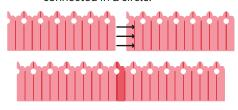
Step 3: Once glued into a continuous circle, flatten them and hold down while placing a dab of glue in the center. Push and hold pieces tightly towards the center until glue dries.



Step 1: Cut 3 pieces and organ fold them.



Step 2: Layer over and line up end sections of each piece until all 3 pieces are connected in a circle.









HoneyBeeStamps.com 🌀 f 🔰 👂 🔼 👌









